## FM-3200 Stackable Ultra 100G WDM Transmission Platform

FM-3200 is an optoelectronic integrated WDM transmission platform designed for Data Centre Interconnection (DCI) by Guangzhou Sintai Communication Co., Ltd, features high integration (optoelectronic integration), large bandwidth (25.6Tbits / Fiber), simple deployment (no complicated tuning), easy operation and maintenance (NETCONF / YANG) and safety and reliability. It can meet the rapidly growing bandwidth demand between DCs, achieve flexible deployment of equipment, create an open optical network architecture and lead the DCI market into a new era of high-speed all-optical interconnection.

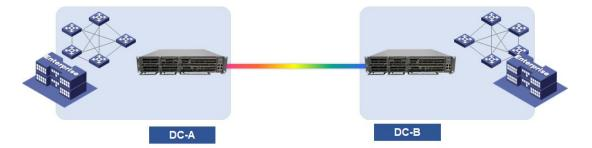
#### **Product view**



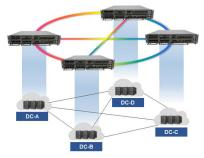
FM-3200

### **Application scenarios**

**Small network:** single platform with high density optical layer card + electrical layer card for point-to-point networks.



**Medium / large network:** stacking of multiple electrical layers + multi-dimensional ROADM to form a ring network





#### **Product Features**

- Adopt optoelectronic integrated, pluggable modular design; components support hotplugging, deploy and expand on demand.
- Front-air and rear-air cooling design, 2+1 FRU fan units available, automatic speed adjustment supported.
- 19" / 600mm depth cabinet can be installed, suitable for data center rooms and can be deployed with IT equipment in common cabinets.
- Transmission capacity up to 25.6Tbit/s per pair @ C+ band 400G\*64λ, up to 3.2Tbit/s per subrack.
- Single wave capacity up to 400G, continuous evolution towards 600G & 800G & 1.2T.
- Optical layer card highly integrated with OA, WSS, VOA, OSC, OTDR, OCM, OLP, etc. to simplify internal fiber connectivity.
- Supports 10GE, 100GE, 100GE FlexE (Unware), 400GE, STM-64, 10GE WAN, OTU2, OTU4 and other service access.
- Supports 9-dimensional ROADM networking and FlexGrid.
- Supports comprehensive performance monitoring and quality visibility at the service, OTN and optical layers.
- Provides multiple multi-layer network-level and device-level protection solutions.
   Protection reversal delay<50ms, ensuring superior protection performance.</li>
- Supports NETCONF/YANG standard open interface and GUI management platform based on B/S architecture.

#### **Product specifications**

|                   | Parameter                       | Description  |
|-------------------|---------------------------------|--|
|                   | Dimensions (H x W x<br>D)       | 2U: 88 mm (H)×446 mm (W)×450 mm (D)  |
| Chassis           | Maximum capacity                | 3.2Tbit/s  |
| Chassis           | Number of service<br>card slots | 8  |
|                   | Applicable cabinets             | 19" cabinet 600mm or deeper  |
| Line-side<br>port | Rate                            | <ul> <li>200G (PDM_QPSK) programmable</li> <li>200G (PDM_8QAM) programmable</li> <li>200G (PDM_16QAM) programmable</li> <li>400G (PDM_16QAM) programmable</li> </ul> |

# DCI BOX



| Parameter  |                       | Description  |
|--|-----------------------|--|
|  | Optical module        | Pluggable CFP2, wavelength adjustable  |
| Client-side  | Service type          | 10GE, 100GE, 100GE FlexE(Unware) OTU2, OTU4, STM-64 and 10GE WAN   |
| port   | Optical module        | <ul> <li>Pluggable SFP+</li> <li>Pluggable QSFP28</li> </ul>   |
| Max. number  | of wavelengths        | Fixed grid: 96 wavelengths @50 GHz   |
| Channel spac   | ing                   | Fixed grid: 50 GHz / 75 GHz / 100 GHz / 150 GHz  |
| Central freque   | ency range            | 191.35 GHz ~ 196.1 GHz   |
| Central wavel  | ength range           | 1528.77 nm ~ 1566.73 nm  |
| Protection fur   | nction                | <ul> <li>Optical line protection (OLP)</li> <li>Optical multiplexed segment protection (OMSP)</li> <li>Optical channel protection (OCHP)</li> </ul>                                |
| Network management   |                       | <ul> <li>Supports main controller 1+1 backup</li> <li>Supports CLI, NETCONF and B/S based GUI management platform</li> <li>Support OSC based DCN communication</li> </ul>          |
|  | Back-up               | Standard CRPS power supply 1+1 backup  |
| Power<br>supply  | AC                    | <ul> <li>♦ Rated voltage range:</li> <li>100 V AC~130 V AC (50/60Hz)</li> <li>200 V AC~240 V AC (50/60Hz)</li> <li>♦ Max. voltage range: 90 V AC ~ 264 V AC (45Hz~65Hz)</li> </ul> |
|  | HVDC                  | <ul> <li>Rated voltage range: 240 V HVDC</li> <li>Max. voltage range: 192 V HVDC~288 V HVDC</li> </ul>   |
|  | DC                    | <ul> <li>♦ Rated voltage range: -48 V DC/-60 V DC</li> <li>♦ Max. voltage range: -40 V DC~-72 V DC</li> </ul>  |
| Heat dissipation   |                       | <ul> <li>Front inlet air and rear outlet air</li> <li>2+1 Fan units backup</li> </ul>  |
| Typical power consumption         <1100W (Electric layer full match) |                       |  |
|  | Operating temperature | <ul> <li>◆ Short-term: -5°C~+45°C</li> <li>◆ Long-term: 0°C~40°C</li> </ul>  |
| Environment  | Storage temperature   | -40°C~+70°C  |
|  | Humidity              | 5% $\sim$ 95% (no condensation)  |

### FM-1600 Stackable Ultra 100G WDM Transmission Platform

FM-1600 is an optoelectronic integrated WDM transmission platform designed for Data Centre Interconnection (DCI) by Guangzhou Sintai Communication Co., Ltd, features high integration (optoelectronic integration), large bandwidth (25.6Tbits / Fiber), simple deployment (no complicated tuning), easy operation and maintenance (NETCONF / YANG) and safety and reliability. It can meet the rapidly growing bandwidth demand between DCs, achieve flexible deployment of equipment, create an open optical network architecture and lead the DCI market into a new era of high-speed all-optical interconnection.

## **Product view**





#### **Product features**

- Adopt optoelectronic integrated, pluggable modular design; components support hotplugging, deploy and expand on demand.
- Front-air and rear-air cooling design,1+1 FRU fan units available, automatic speed adjustment supported.
- 19" / 800mm depth cabinet can be installed, suitable for data center rooms and can be deployed with IT equipment in common cabinets.
- Transmission capacity up to 25.6Tbit/s per pair @ C+ band 400G\*64λ, up to 1.6 Tbit/s per subrack.
- Single wave capacity up to 400G, continuous evolution towards 600G & 800G & 1.2T.
- Optical layer card highly integrated with OA, WSS, VOA, OSC, OTDR, OCM, OLP, etc. to simplify internal fiber connectivity.
- Supports 10GE, 100GE, 100GE FlexE (Unware), 400GE, STM-64, 10GE WAN, OTU2, OTU4 and other service access.
- Supports 9-dimensional ROADM networking and FlexGrid.
- Supports comprehensive performance monitoring and quality visibility at the service, OTN and optical layers.
- Provides multiple multi-layer network-level and device-level protection solutions.
   Protection reversal delay<50ms, ensuring superior protection performance.</li>





 Supports NETCONF/YANG standard open interface and GUI management platform based on B/S architecture.

## Product specifications

| Parameter           |                                 | Description   |  |
|---------------------|---------------------------------|---|--|
|                     | Dimensions (H x W x<br>D)       | 1U: 44 mm (H)×444 mm (W)×490 mm (D)   |  |
| Chassis             | Maximum capacity                | 1.6Tbit/s   |  |
| Cliassis            | Number of service<br>card slots | 4   |  |
|                     | Applicable cabinets             | 19" cabinet 800mm or deeper   |  |
| Line-side<br>port   | Rate                            | <ul> <li>200G (PDM_QPSK)</li> <li>200G (PDM_8QAM)</li> <li>200G (PDM_16QAM)</li> <li>400G (PDM_16QAM)</li> </ul>  |  |
|                     | Optical module                  | Pluggable CFP2, wavelength adjustable   |  |
| Client-side         | Service type                    | 10GE, 100GE, 100GE FlexE(Unware), OTU2, OTU4, STM-64, 10GE WAN  |  |
| port                | Optical module                  | <ul> <li>Pluggable SFP+</li> <li>Pluggable QSFP28</li> </ul>  |  |
| Max. number         | of wavelengths                  | Fixed grid: 96 wavelengths @50 GHz  |  |
| Channel space       | ing                             | Fixed grid: 50 GHz / 75 GHz / 100 GHz / 150 GHz   |  |
| Central frequ       | ency range                      | 191.35 GHz ~ 196.1 GHz  |  |
| Central wave        | length range                    | 1528.77 nm ~ 1566.73 nm   |  |
| Protection function |                                 | <ul> <li>Optical line protection (OLP)</li> <li>Optical multiplexed segment protection (OMSP)</li> <li>Optical channel protection (OCHP)</li> </ul>                           |  |
| Network management  |                                 | <ul> <li>Supports CLI, NETCONF and B/S based GUI<br/>management platform</li> <li>Support OSC based DCN communication</li> </ul>  |  |
|                     | Back-up                         | Standard CRPS power supply 1+1 backup   |  |
| Power<br>supply     | AC                              | <ul> <li>♦ Rated voltage range:<br/>100 V AC~130 V AC (50/60Hz)</li> <li>200 V AC~240 V AC (50/60Hz)</li> <li>♦ Max. voltage range: 90 V AC ~ 264 V AC (45Hz~65Hz)</li> </ul> |  |
|                     | HVDC                            | <ul> <li>Rated voltage range: 240 V HVDC</li> <li>Max. voltage range: 192 V HVDC~288 V HVDC</li> </ul>  |  |
|                     | DC                              | <ul> <li>Rated voltage range: -48 V DC/-60 V DC</li> <li>Max. voltage range: -40 V DC~-72 V DC</li> </ul>   |  |

## **DCI BOX**




| Parameter                 |                          | Description   |
|---------------------------|--------------------------|---|
| Heat dissipation          |                          | <ul> <li>Front inlet air and rear outlet air</li> <li>1+1 Fan units backup</li> </ul> |
| Typical power consumption |                          | <550W (Electric layer full match)   |
|                           | Operating<br>temperature | <ul> <li>Short-term: -5°C∼+45°C</li> <li>Long-term: 0°C∼40°C</li> </ul>               |
| Environment               | Storage temperature      | -40°C~+70°C   |
|                           | Humidity                 | 5% $\sim$ 95% (no condensation)   |

## 2\*400G Muxponder Service Card: 8Q28-2CFP2-400G

The 2\*400G Muxponder service card (8Q28-2CFP2-400G) launched by Sintai Communication supports mapping 8x100G optical signals received on the client side into 2 OTUC4 signals and interconverting OTUC4 signals with optical signals of WDM wavelengths conforming to ITU-T standards. The line side adopts pluggable CFP2 DCO to achieve ultra-long distance transmission based on advanced technologies such as coherent detection.

## **Product view**



## **Application**

- Suitable for transmission over metropolitan networks and long-distance networks up to 600 km
- Suitable for high-capacity DCI network transmission for enterprises, campuses, cloud computing, etc.
- Suitable for 400G links in existing OTN/DWDM infrastructures

| 2*400G Muxponder(8Q28-2CFP2-400G) |  |
|-----------------------------------|--|
| Function                          | Support 8x100G service signals mapping to 2 OTUC4 signal |

## **DCI BOX**



| Slot number                                       | 1/2 slot  |  |
|---|---|--|
| Line side   | Support 2 CFP2-DCO module hot-pluggable   |  |
| Client side                                       | Support 8 QSFP28 modules hot-pluggable  |  |
| OTN function                                      | <ul> <li>Frame format and overhead handling using ITU-T G709 recommendations</li> <li>DUk (k=4, C4) layer supports PM and other functions</li> <li>OTUk (k=C4) layer supports SM functions</li> </ul>   |  |
| Wavelength adjustable                             | Range covers 191.35 THz ~ 196.1THz, support 75 GHz, 100 GHz adjustable  |  |
| Support services                                  | 100GE, 100GE FlexE(Unware), OTU4  |  |
| Time delay<br>measurement                         | Online delay measurement based on ODU layer   |  |
| Loopback  | Support line side and client side loopbacks   |  |
| LLDP  | Ethernet Support  |  |
| Performance<br>monitoring and alarm<br>monitoring | <ul> <li>Support OTN performance monitoring and alarm monitoring functions</li> <li>Support optical module temperature, current, optical power monitoring, etc.</li> <li>Support Ethernet RMON monitoring</li> <li>Support Telemetry</li> </ul> |  |

#### 400G Muxponder Service Card: 4Q28-CFP2-400G

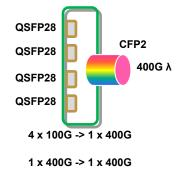
The 400G Muxponder service card (4Q28-CFP2-400G) launched by Sintai Communication supports mapping 4x100G optical signals received on the client side to 1 OTUC4 signal and interconverting OTUC4 signals with optical signals of WDM wavelengths conforming to ITU-T standards. The line side adopts pluggable CFP2 DCO to achieve ultra-long distance transmission based on advanced technologies such as coherent detection.

#### **Product view**





## **Function structure**



## **Application case**

- Suitable for transmission over metropolitan networks and long-distance networks up to 600 km
- Suitable for high-capacity DCI network transmission for enterprises, campuses, cloud computing, etc.
- Suitable for 400G links in existing OTN/DWDM infrastructures

|   | 400G Muxponder (4Q28-CFP2-400G)  |  |
|---|--|--|
| Function  | Support 4x100G service signals mapping to 1 OTUC4 signal   |  |
| Slot number                                       | 1/4 slot   |  |
| Line side   | Support 1 CFP2-DCO module hot-pluggable  |  |
| Client side                                       | Support 4 QSFP28 modules hot-pluggable   |  |
| OTN function                                      | <ul> <li>Frame format and overhead handling using ITU-T G709 recommendations</li> <li>ODUk (k=4, C4) layer supports PM and other functions</li> <li>OTUk (k=C4) layer supports SM functions</li> </ul> |  |
| Wavelength adjustable                             | Range covers 191.35 THz ~ 196.1THz<br>Support 75 GHz, 100 GHz adjustable   |  |
| Support services                                  | 100GE, 100GE FlexE(Unware), OTU4   |  |
| Time delay<br>measurement                         | Online delay measurement based on ODU layer  |  |
| Loopback  | Support line side and client side loopbacks  |  |
| LLDP  | Ethernet Support   |  |
| Performance<br>monitoring and alarm<br>monitoring | <ul> <li>Support OTN performance monitoring and alarm monitoring<br/>functions</li> <li>Support optical module temperature, current, optical power</li> </ul>  |  |

### **Product specification**



monitoring, etc.

- Support Ethernet RMON monitoring
- Support Telemetry

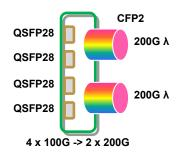
### 200G Muxponder Service Card: 4Q28-2CFP2-200G

The 200G Muxponder service card (4Q28-2CFP2-200G) launched by Sintai Communication supports mapping 4x100G optical signals received on the client side into 2 OTUC2 signals and interconverting OTUC2 signals with optical signals of WDM wavelengths conforming to ITU-T standards. The line side adopts pluggable CFP2 DCO to achieve ultra-long distance transmission based on advanced technologies such as coherent detection.

## **Product view**



### **Function structure**



## **Application case**

- Suitable for transmission over metropolitan networks and long-distance networks up to 1000 km
- Suitable for high-capacity DCI network transmission for enterprises, campuses, cloud computing, etc.
- Suitable for 200G links in existing OTN/DWDM infrastructures



## **Product specification**

| 200G Muxponder (4Q28-2CFP2-200G)               |   |  |
|--|---|--|
| Function                                       | Support 4x100G service signals mapping to 2 OTUC2 signals   |  |
| Slot number                                    | 1/4 slot  |  |
| Line side                                      | Supports 2 CFP2-DCO modules hot-pluggable   |  |
| Client side                                    | Support 4 QSFP28 modules hot-pluggable  |  |
| OTN function                                   | <ul> <li>Frame format and overhead handling using ITU-T G709 recommendations</li> <li>ODUk (k=4, C2) layer: support for PM and other functions.</li> <li>OTUk (k=C2) layer: support for SM functions</li> </ul>                                 |  |
| Wavelength adjustable                          | Range covers 191.35 THz ~ 196.1THz<br>Support 50 GHz, 75 GHz, 100 GHz adjustable  |  |
| Support services                               | 100GE, 100GE FlexE(Unware), OTU4  |  |
| Time delay measurement                         | Online delay measurement based on ODU layer   |  |
| Loopback                                       | Support line side and client side loopbacks   |  |
| LLDP   | Ethernet Support  |  |
| Performance monitoring<br>and alarm monitoring | <ul> <li>Support OTN performance monitoring and alarm monitoring functions</li> <li>Support optical module temperature, current, optical power monitoring, etc.</li> <li>Support Ethernet RMON monitoring</li> <li>Support Telemetry</li> </ul> |  |

### 200G Muxponder Service Card: 2Q28-10SFP-200G

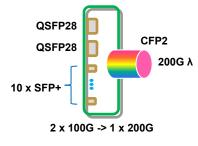
The 200G Muxponder service card (2Q28-10SFP-200G) launched by Sintai Communication supports mapping 2x100G optical signals or 1x100G+10x10G optical signals received on the client side to 1 OTUC2 signal and interconverting OTUC2 signals with optical signals of WDM wavelengths conforming to ITU-T standards. The line side adopts pluggable CFP2 DCO to achieve ultra-long distance transmission based on advanced technologies such as coherent detection.

#### **Product view**





**Function structure** 



1 x 100G + 10 x 10G -> 1 x 200G

## Application case

- Suitable for transmission over metropolitan networks and long-distance networks up to 1000 km
- Suitable for high-capacity DCI network transmission for enterprises, campuses, cloud computing, etc.
- Suitable for 200G links in existing OTN/DWDM infrastructures

## **Product specification**

| 200G Muxponder (2Q28-10SFP-200G) |   |
|----------------------------------|---|
| Function                         | <ul> <li>Support 2x100G service signals mapping to 1 OTUC2 signal</li> <li>Support 1x100G + 10x10G service signals mapping to 1 OTUC2 signal</li> </ul>           |
| Slot number                      | 1/2 slot  |
| Line side                        | Supports 1 CFP2-DCO module hot-pluggable  |
| Client side                      | Support 2 QSFP28, 10 SFP+ modules hot-pluggable   |
| OTN function                     | <ul> <li>Frame format and overhead handling using ITU-T G709 recommendations</li> <li>ODUk (k=2, 2e, 4, C2) layer: support for PM and other functions.</li> </ul> |





|                        | <ul> <li>OTUk (k=C2) layer: support for SM functions</li> </ul>             |  |
|------------------------|---|--|
|                        |   |  |
| Wavelength tunable     | The range covers 191.35 THz ~ 196.1thz, and supports 50GHz, 75              |  |
| Wavelength tunable     | GHz and 100 GHz adjustable  |  |
| Support service types  | 10GE, 100GE, 100GE FlexE(Unware), STM-64, 10GE WAN, OTU2, OTU4              |  |
| Time delay             | Online delay measurement based on ODU layer                                 |  |
| measurement            | Online delay measurement based on ODO layer                                 |  |
| Loop back              | Support line side and client side loopbacks                                 |  |
| LLDP                   | Ethernet Support  |  |
|                        | <ul> <li>Support OTN performance monitoring and alarm monitoring</li> </ul> |  |
| Performance monitoring | Support temperature, current and power monitoring of optical                |  |
| and alarm monitoring   | module  |  |
| and alarm monitoring   | <ul> <li>Support Ethernet RMON monitoring</li> </ul>                        |  |
|                        | <ul> <li>Support Telemetry</li> </ul>                                       |  |

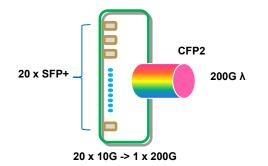
#### 200G Muxponder Service Card: 20SFP-CFP2-200G

The 200G Muxponder service card (20SFP-CFP2-200G) launched by Sintai Communication supports mapping the 20x10G optical signal received on the client side to a 1 OTUC2 signal and interconverting the OTUC2 signal with the optical signal of WDM wavelength in compliance with ITU-T standards. The line side adopts pluggable CFP2 DCO to realize ultra-long distance transmission based on advanced technologies such as coherent detection.

#### **Product view**



**Function structure** 





### **Application case**

Suitable for transmission over metropolitan networks and long-distance networks up to 1000 km

Suitable for high-capacity DCI network transmission for enterprises, campuses, cloud computing, etc.

Suitable for 200G links in existing OTN/DWDM infrastructures

## **Product specification**

|   | 200G Muxponder (20SFP-CFP2-200G)  |  |
|---|---|--|
| Function  | Support 20x10G service signal signals mapping to 1 OTUC2 signal   |  |
| Slot number                                       | 1/2 slot  |  |
| Line side   | Supports 1 CFP2-DCO module hot-pluggable  |  |
| Client side                                       | Support 20 SFP+ modules hot-pluggable   |  |
| OTN function                                      | <ul> <li>Frame format and overhead handling using ITU-T G709 recommendations</li> <li>ODUk (k=2, 2e, 4, C2) layer: support PM and other functions</li> <li>OTUk (k=C2) layer: support SM functions</li> </ul>                 |  |
| Wavelength tunable                                | The range covers 191.35 THz $\sim$ 196.1thz, and supports 50GHz, 75 GHz and 100 GHz adjustable  |  |
| Support service types                             | 10GE, STM-64, 10GE WAN, OTU2  |  |
| Time delay<br>measurement                         | Online delay measurement based on ODU layer   |  |
| Loop back   | Support line side and client side loopbacks   |  |
| LLDP  | Ethernet Support  |  |
| Performance<br>monitoring and alarm<br>monitoring | <ul> <li>Support OTN performance monitoring and alarm monitoring</li> <li>Support temperature, current and power monitoring of optical module</li> <li>Support Ethernet RMON monitoring</li> <li>Support Telemetry</li> </ul> |  |